# CONTRA COSTA COUNTY

**EMPLOYMENT & HUMAN SERVICES** 

Building Brighter Futures Together

### Child Care Program Update

May 23, 2023

Marla Stuart, MSW, PhD

Director
info@ehsd.ccounty.us | 925-608-4800

# **O**utline

- 1. Current Events
- 2. Budget
- 3. Services
- 4. Monitoring
- 5. Region IX Communication





# **Current Events**





# Years of Service

### **10 YEARS**

Bangone Somboonsab – **GMC** Agrupina Yumul – **Bayo Vista** 

### **15 YEARS**

Blanca Rizo De Torres - **Balboa** Maria Rojas De Cortes - **GMIII** Sima Wardak - **GMC** 

### **25 YEARS**

Janette Quintanar - **GMIII**Thoot Saephan – **Crescent Park** 

### **20 YEARS**

Harinder Kaur - **GMIII**Monica Khanchalern – **Crescent Park**Hannah Nguyen - **GMIII**Meuy Vang Saechao – **Crescent Park** 



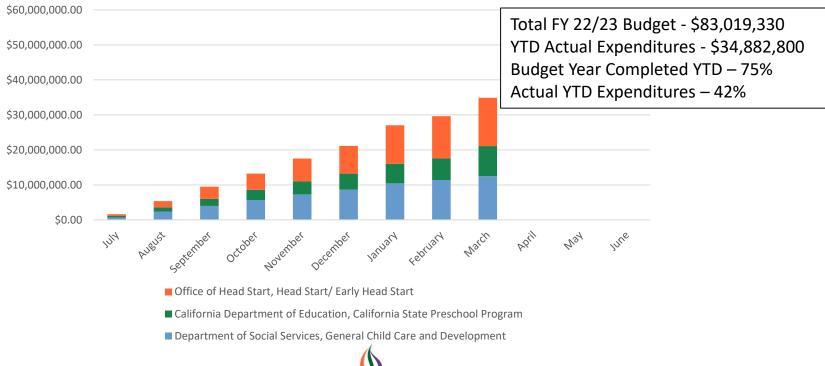


# Budget



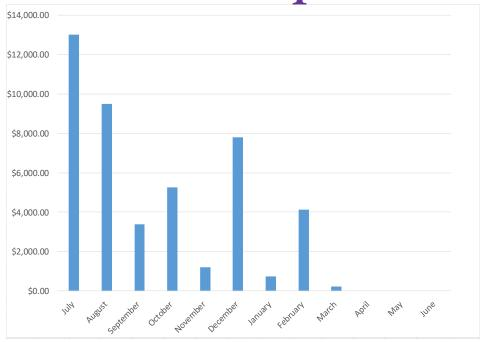


# Child Care Budget Summary





# Credit Card Expenditures





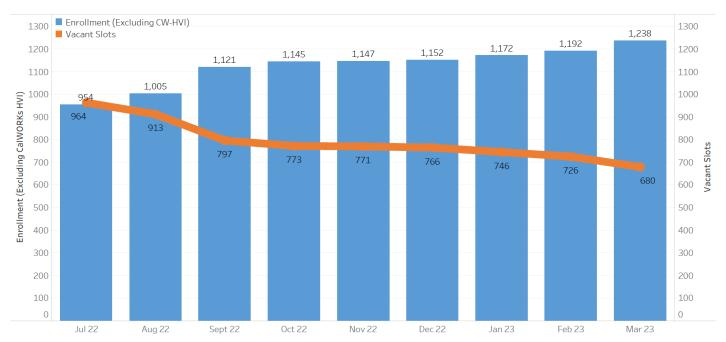


# Services





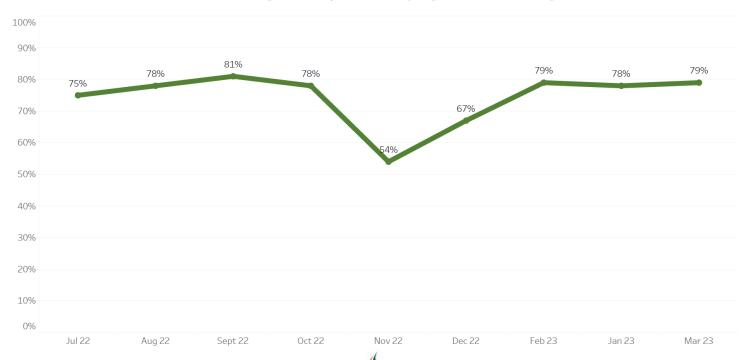
### **Enrollment and Vacant Slots**

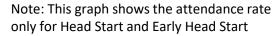






### **Attendance Rate**

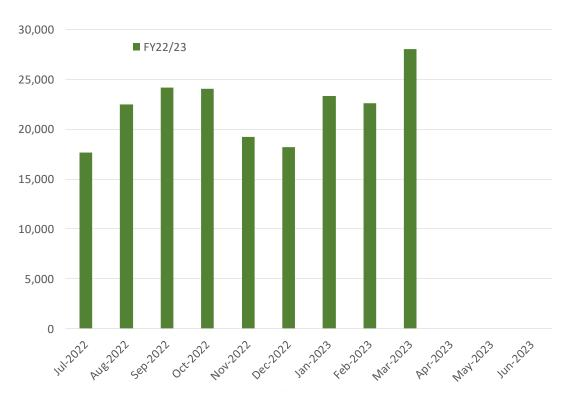






COMMUNITY SERVICES
BUREAU

### Meals and Snacks Served



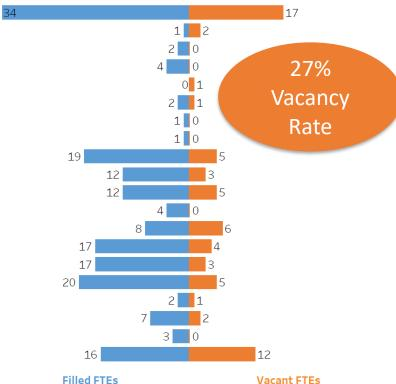


### **CSB Child Care Vacancies**

33%
67%
0%
0%
100%
33%
0%
0%
21%
20%
29%
0%
43%
19%
15%
20%
33%
22%
0%
43%

Vacancy Rate







# Waiting List



# Data under review







# **Classroom Closures**

Number of Days of Classroom Closures by Location, July 2022 to March 2023																
	Ambrose	Balboa	Bayo Vista	Bayo Vista	Crescent Park	George Miller	GM III	GMC	Lavonia Allen	Los Arboles	Los Nogales	Marsh Creek	Riverview	Verde	Grand Total	% Closure Rate
July 2022	2	40	20	1	20	80	61	0	29	20	0	0	1	0	274	14.3%
August 2022	1	46	23	0	23	92	69	0	28	23	0	0	0	0	305	13.8%
September 2022	1	42	21	0	21	84	63	2	21	21	0	0	0	0	276	13.7%
October 2022	0	43	21	0	21	84	63	4	21	21	0	0	0	0	278	13.8%
November 2022	0	39	19	2	21	76	58	2	19	19	0	0	0	0	255	14.0%
December 2022	4	42	21	3	23	84	63	2	24	22	0	0	0	1	289	14.3%
January 2023	1	41	20	1	20	80	60	0	21	20	1	0	0	0	265	13.8%
February 2023	0	39	19	0	20	76	57	0	19	19	0	1	0	1	251	13.8%
March 2023	0	46	23	1	23	92	69	1	23	23	0	0	3	1	305	13.8%



# Monitoring





### March 2023 Unusual Incidents


Category	7/22	8/22	9/22	10/22	11/22	12/22	01/23	02/23	03/23	FY 21/22 YTD	FY 22/23 YTD
Child Injury	0	0	0	1	4	0	1	0	1	3	7
Lack of Supervision	2	1	2	1	0	1	0	0	0	1	7
Inappropriate discipline	0	0	0	3	0	1	1	0	0	1	5
Potential child abuse and maltreatment	0	0	0	1	0	0	0	1	1	0	3
Unauthorized release	0	0	0	0	0	0	1	0	0	0	1
Other	0	1	0	8	5	6	2	4	1	15	27
TOTAL	2	2	2	14	9	8	5	5	3	20	50



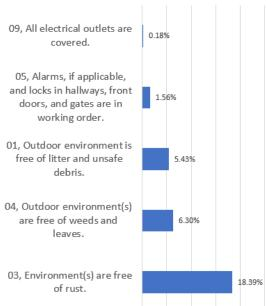


# Program Monitoring

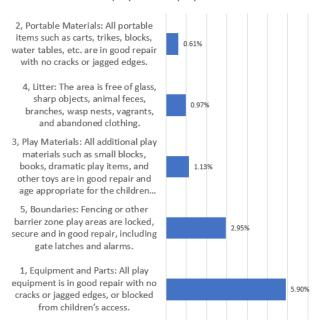
Daily Health and Safety Classroom Checklist
- Top 5 Non-Compliances Recorded
01/01/2023 - 05/17/2023



Daily Facility Safety Checklist - Top 5 Non-Compliances Recorded 01/01/2023 - 05/17/2023



Daily Teacher Playground Safety Checklist - Top 5 Non-Compliances Recorded 01/01/2023 - 05/17/2023



# Fiscal Monitoring

### **Dates**

- 1st Quarter September 2022
- 2<sup>nd</sup> Quarter December 2022
- 3<sup>rd</sup> Quarter April 2023 (for March, results pending)

### **Topics**

- Internal Controls
- Allowable Costs
- Cost Allocation
- Property Accountability
- Contract Compliance



# Region IX Communications





# FY22/23 ACF / OHS Communications

# 3/14/23 - OHS Email: Head Start COVID-19 Public Health Emergency Administrative and Fiscal Flexibilities Unwinding 3/16/23 - OHS Email: Welcome and greetings: Khari Garvin, the New OHS Director 3/24/23 - HS and EHS Under-enrollment Letter 3/28/23 - The Role of Head Start Programs in Addressing Lead in Water (ACF-IM-HS-23-01)



# Head Start COVID-19 Public Health Emergency Administrative and Fiscal Flexibilities Unwinding

The following federal requirements will be reinstated:

- Applications must include full governing body approvals
- Non-Federal Share (NFS) waivers must now include a brief narrative justification for the request, plus governing body approvals
- Prior approval is required for all equipment purchases
- Budget revisions must be submitted for any cumulative reallocation that hits \$250k over the course of the budget period.





### Under-enrollment Letter

- Contra Costa County was determined to not meet the enrollment expectation of 97% enrolled for the Head Start program
- Contra Costa County is placed on a Full Enrollment Initiative period of twelve (12) months to correct, ending 4/2024
- Head Start will host monthly meetings to discuss progress towards full enrollment
- Monthly enrollment must be submitted to the Regional Office



# Addressing Lead in Water

CENTER	CLASSROOMS	LEAD TESTING RESULTS	UPDATES
Ambrose	2	Pass	
Balboa	9	2 fixtures failed testing	Two fixtures replaced. Re-test completed 4/14/23. Awaiting test results.
Bayo Vista	3	Pass	
Crescent Park	4	Pass	
George Miller	7	Pass	
George Miller III	10	11 fixtures failed testing	11 fixtures replaced. Re-test pending. Awaiting available dates for re-test from CA Rural Water Assoc.
Lavonia Allen	2	Pass	
Los Arboles	2	Pass	
Los Nogales	2	Pass	
Marsh Creek	1	Pass	
Riverview	2	Pass	
Verde	2	Pass	



COMMUNITY SERVICES
BUREAU

# Motion Requested

Receive monthly update on the activities and oversight of the County's Head Start Program.

