

# Head Start Update

Contra Costa County Board of Supervisors

December 6, 2022



Marla Stuart, MSW PhD

Director



#### Order of Presentation

- 1. Budget
- 2. Services
- 3. Monitoring
- 4. Region IX Communications
- 5. Program Information Reports (PIR)



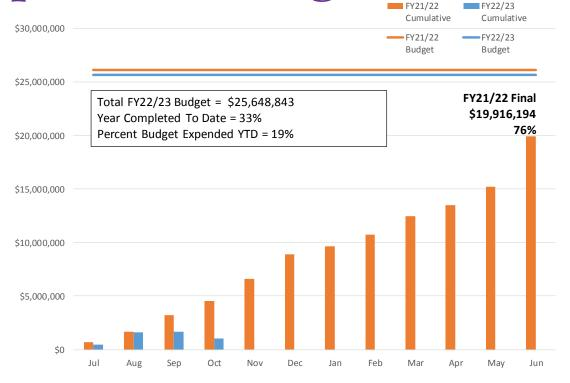


# Budget





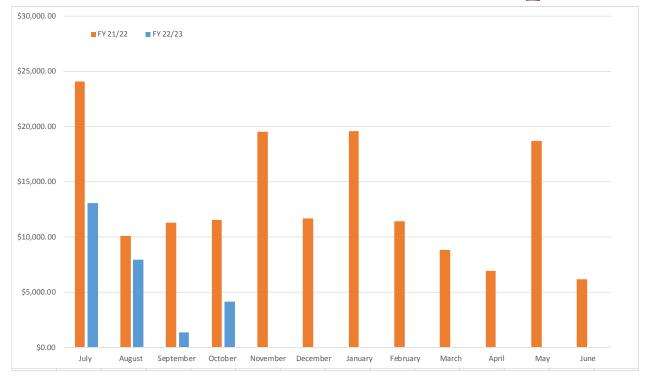
## September Budget Summary







# October Credit Card Expenditures





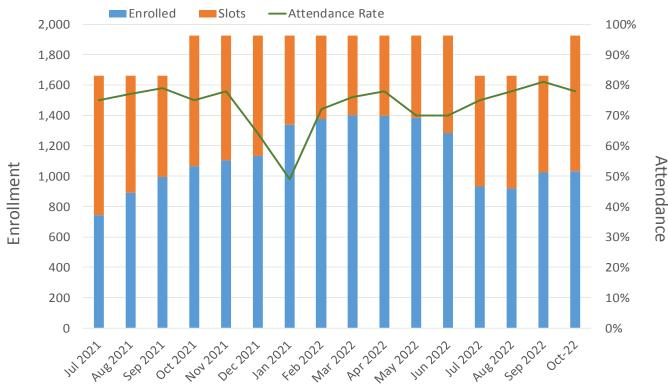


# Services



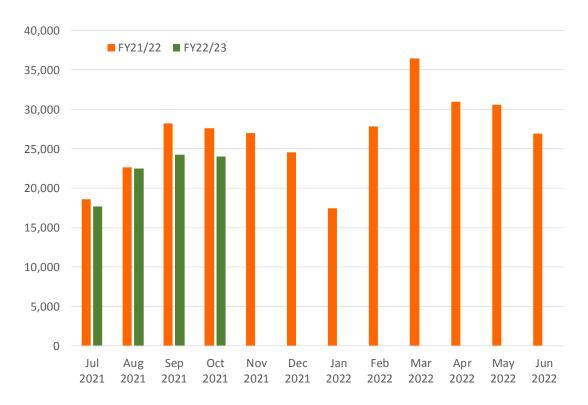


#### **Enrollment and Attendance**





#### Meals and Snacks Served







## Current Slots and Waiting List

SLOTS	Part-Day	Full-Day	Home Visiting	TOTAL
Head Start	356	995	0	1351
Early Head Start	0	424	149	573
TOTAL	356	1419	149	1924

**WAITING LIST = 4,323 (225% OF SLOTS)** 

(updated 11/30/22)





#### **Classroom Closures**

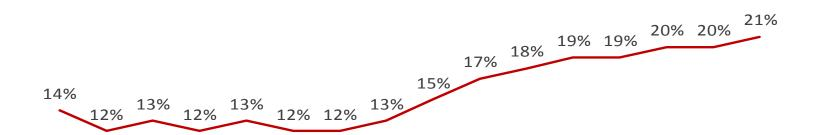
#### Number of Classroom Closures by Location, July 2021 to October 2022

	Ambrose	Balboa	Bayo Vista	CCC	Crescent Park	GM III	GMC	GMIII	Lavonia Allen	Los Arboles	Los Nogales	Marsh Creek	Riverview	Verde	Grand Total
July 2021	0	0	0	0	0	0	0	0	0	0	0	0	0	0	0
August 2021	0	0	0	0	0	0	0	0	0	0	2	0	0	0	2
September 2021	0	1	0	1	0	2	0	0	0	2	0	0	2	0	8
October 2021	0	1	0	0	0	0	0	1	0	2	1	0	0	0	5
November 2021	0	0	0	1	0	0	1	1	0	4	2	0	2	0	11
December 2021	1	0	0	0	0	0	3	0	0	3	1	0	3	0	11
January 2022	1	3	3	2	0	0	9	0	0	1	0	0	0	0	19
February 2022	0	4	0	0	0	0	9	0	1	1	0	0	5	0	20
March 2022	3	4	1	1	0	0	11	2	1	0	1	0	9	2	35
April 2022	1	4	2	0	2	0	6	2	3	0	6	0	1	0	27
May 2022	5	1	8	0	0	0	7	0	3	4	0	2	10	2	42
June 2022	1	1	8	0	1	0	4	0	2	1	1	0	9	1	29
July 2022	2	0	1	0	0	0	0	1	9	0	0	0	1	0	14
August 2022	1	0	0	0	0	0	0	0	5	0	0	0	0	0	6
September 2022	1	0	0	0	0	0	2	0	0	0	0	0	0	0	3
October 2022	0	1	0	0	0	0	2	0	1	0	1	0	0	0	5





#### **CSB** Position Vacancies



### In October, 2022 CSB had 61 vacant FTE and 73 temporary employees

Jul Aug Sep Oct Nov Dec Jan Feb Mar Apr May Jun Jul Aug Sep Oct 2021 2021 2021 2021 2021 2021 2022 20





# Monitoring





#### **Unusual Incidents**

Category	FY 21/22	FY 22/23 Year to date Jul-Oct (4 months)			
Child Injury	3	5			
Lack of Supervision	2	6			
Inappropriate discipline	0	0			
Potential child abuse and maltreatment	3	0			
Unauthorized release	0	0			
Other	12	16			
TOTAL	20	27			
Average per Month	1.7	6.8			





# Region IX Communications





# FY22/23 ACF/OHS Communications

July 2022	1.	Letter from the Office of Head Start Acting Director on Investing in Early Childhood Education Workforce
August 2022	2.	Office of Head Start Guidance for Use of Funds Appropriated in the American Rescue Plan Act of 2021 (ARP)
August 2022	3.	Letter from the Office of Head Start Acting Director on Masks and Vaccines in Head Start Programs*
	4.	Strategies to Stabilize the Head Start Workforce
September 2022	5.	Reporting Child Health and Safety Incidents
	6.	Office of Head Start Mask Announcement
October 2022	7.	Fiscal Year (FY) 2023 Monitoring Process for Head Start and Early Head Start Recipients*



# Program Information Report (PIR)

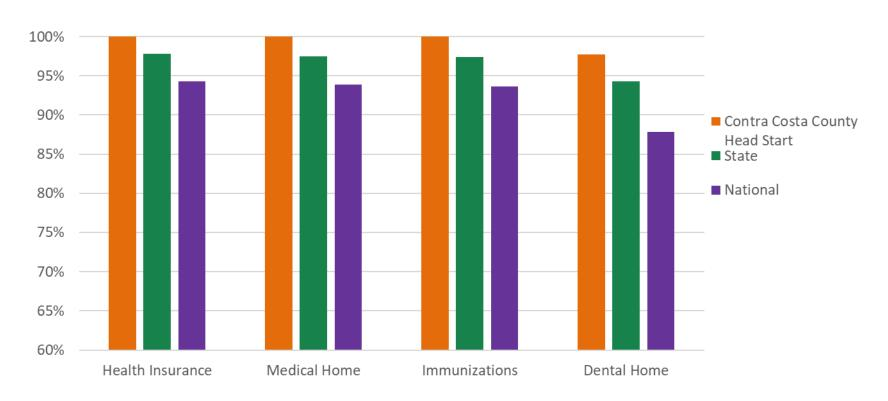




#### About the PIR

- Office of Head Start (OHS) mandates grantees to submit the Program Information Report (PIR) for each HS/EHS program annually
- Important source of descriptive and service data
- Data drives decision making and informs of quality services provided. Shared with:
  - Head Start Community & Partners
  - Congress
  - Public

## FY21/22 Comprehensive Services





### Motion Requested

Accept report.

