

COVID-19 UPDATE CONTRA COSTA COUNTY

APRIL 26, 2022



Data as of April 20, 2022

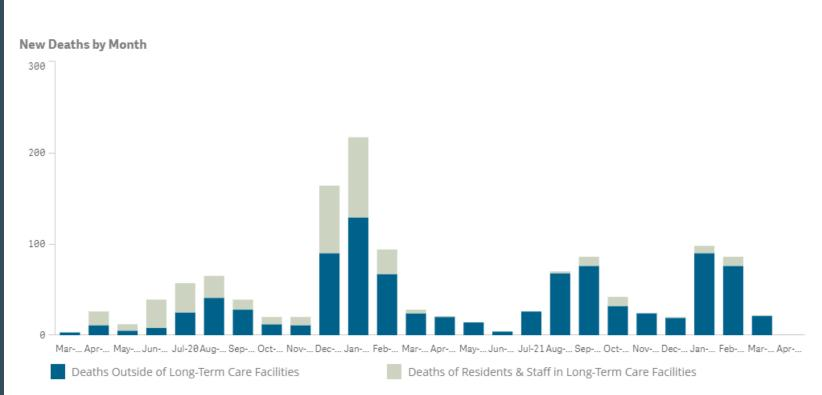
COVID-19 DEATHS IN CONTRA COSTA

Total Deaths

1,297

Total deaths from COVID-19 in Contra Costa.

COVID-associated deaths have a positive PCR test and contain COVID-19 on the death certificate as either a cause of death or other significant condition contributing to death.



Total new deaths from COVID-19 in Contra Costa that occurred each month by date deceased.

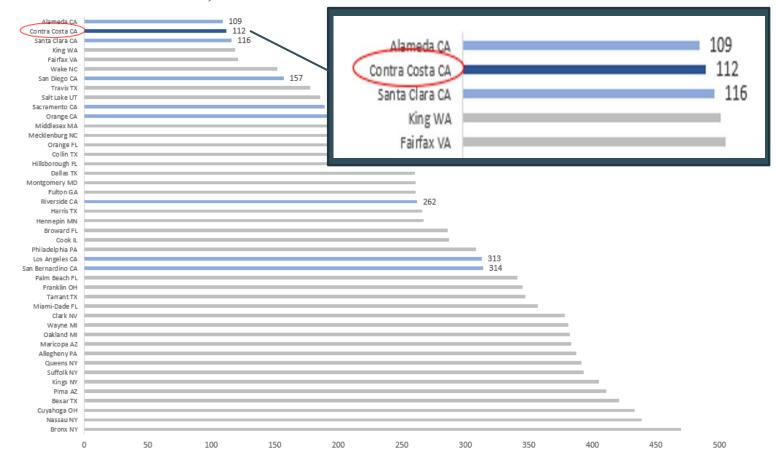
Those that occurred in residents of a long-term care facility with a documented outbreak are shown in grey, all others are shown in blue. Because deaths can take several days to be reported and must be verified, recent data is likely incomplete.



Data as of April 20, 2022



CONTRA COSTA HAS THE 2ND LOWEST DEATH RATE OF COUNTIES IN THE US WITH POPULATION GREATER THAN ONE MILLION COVID-19 Deaths per 100,000, for US Counties with Greater than I million Residents, 2020-22



Note: California data is using death data reported as County of Residency (available from CDPH). Non-California data is using death reported by occurrence (available from CDC)

Source: California Open Data: COVID-19 Time-Series Metrics by County and State - Datasets - California Health and Human Services Open Data Portal Date accessed 04/18/22.

Non-California data: National Center for Health Statistics. Provisional COVID-19 Death Counts in the United States by County. Date accessed 04/18/22. Available from https://data.cdc.gov/dkn79-hsxy and Population estimates from: https://data.cdc.gov/dkn79-hsxy and Population estimates from: https://data.cdc.gov/covid-data-tracker/#county-view?list_select_state=all_states&list_select_county=all_counties&data-type=CommunityLevels

COMPARING DEATH RATE TO OVERALL US

Contra Costa had 112 COVID deaths per 100K residents.

Contra Costa has 1297 deaths now.

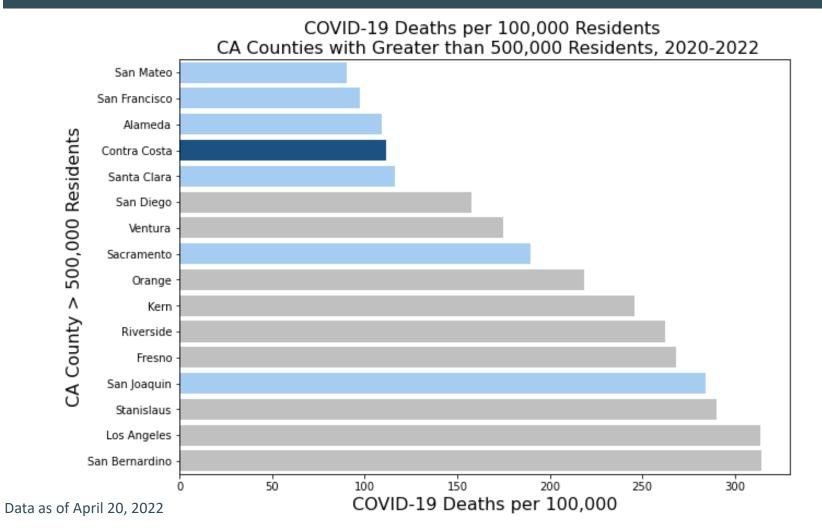
US overall had 300 deaths per 100K residents.

If the US death rate were applied to Contra Costa, there would be 3467 deaths.



Source: California Open Data: COVID-19 Time-Series Metrics by County and State - Datasets - California Health and Human Services Open Data Portal Date accessed 04/18/22

COVID-19 DEATH RATES AMONG LARGE CALIFORNIA COUNTIES





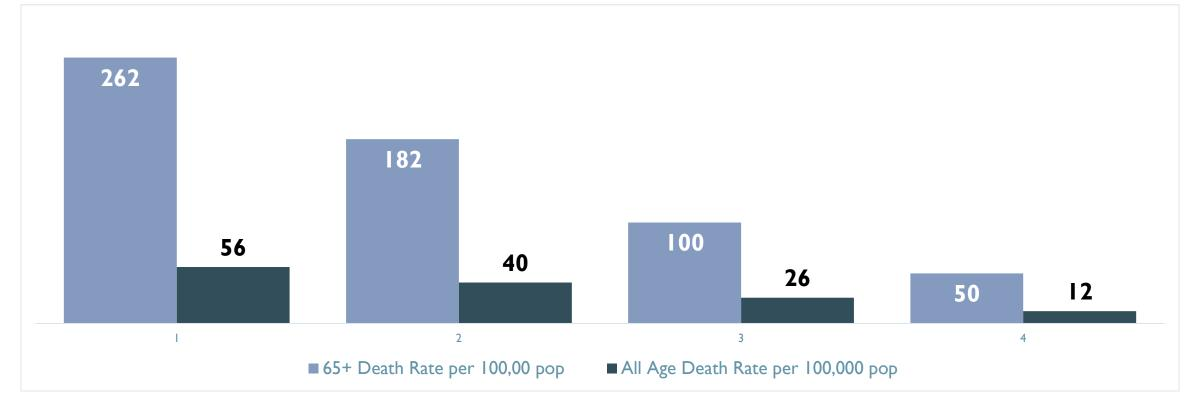
Source: California Open Data: COVID-19 Time-Series Metrics by County and State - Datasets - California Health and Human Services Open Data Portal Date accessed 04/18/22

COMMUNITY COVID DEATH RATES SINCE JULY 1, 2021 BY HEALTHY PLACES INDEX QUARTILE

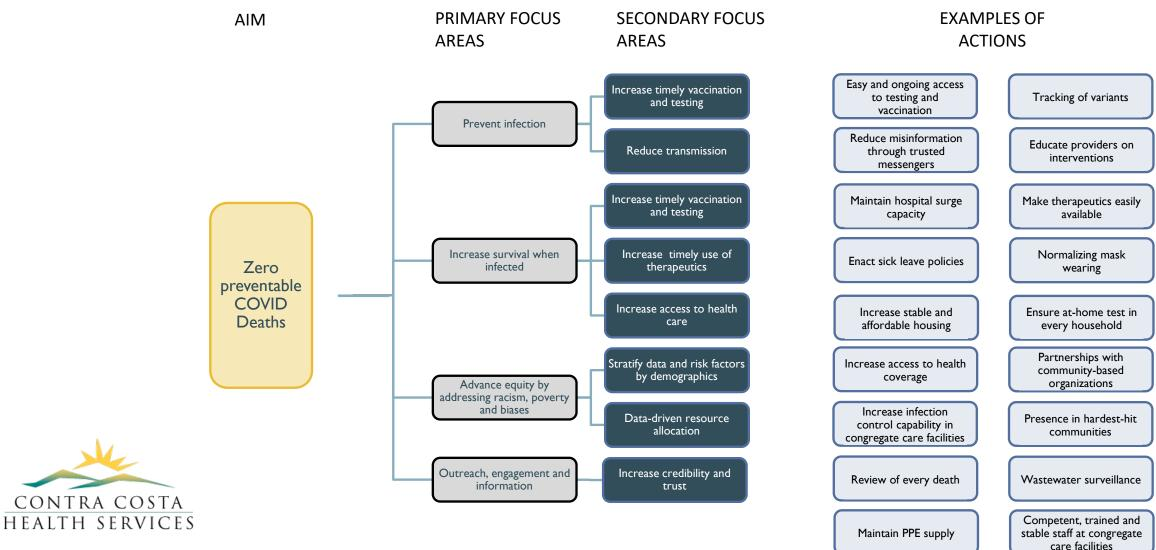


← Less "Healthy" Census Tracts

More "Healthy" Census Tracts \rightarrow



Contra Costa Path to Zero



Data as of April 20, 2022