EHSD Outlook: Transformations on the Horizon for FY 2021-2022

PRESENTED BY KATHY GALLAGHER

DIRECTOR, EMPLOYMENT AND HUMAN SERVICES DEPARTMENT



04/20/2021

"We **partner** with the community to deliver quality services to ensure access to resources that support, protect, and empower individuals and families to achieve self-sufficiency."



"Our vision is that Contra Costa County will continue to be a **thriving community** where all individuals and families can be healthy, safe, secure and self-sufficient."

- •1,900+ employees
- •\$564 million budget
- •We touch the lives of one out of four Contra Costa County residents
 - Enabling self-sufficiency
 - Keeping people healthy
 - Supporting food security
 - Keeping children safe
 - Preparing children for life
 - Protecting older adults
 - Helping the elderly stay in their homes

Our Core Values include promoting excellence and practicing ethical behavior in everything we do, communicating openly, and delivering an exceptional customer experience.



Fiscal Year 2021-2022 Budget

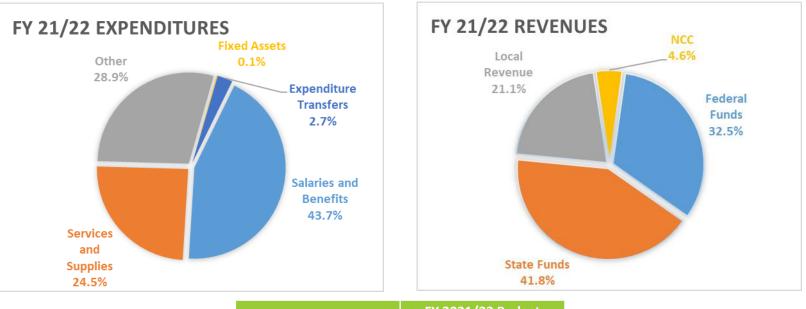


Proposed Budget

FY 20)21/	2022 Budget		
Description		FY 2020-21 Adjusted Budget	FY 2021-22 Recommended Budget	Increase (Decrease)
Salaries & Benefits	\$	236,238,751	\$ 246,816,000	\$ 10,577,249
Services & Supplies		143,443,366	138,142,000	(5,301,366
Other Charges		161,886,653	163,326,000	1,439,347
Fixed Assets		2,394,003	800,000	(1,594,003
Expenditure Transfers		15,733,731	15,159,000	(574,731
Total Expenditures	\$	559,696,504	\$ 564,243,000	\$ 4,546,496
Total Revenues		529,596,778	538,170,000	8,573,222
Sub-Total Net County Cost	\$	30,099,726	\$ 26,073,000	\$ (4,026,726



Proposed Budget By Expenditures and Revenues

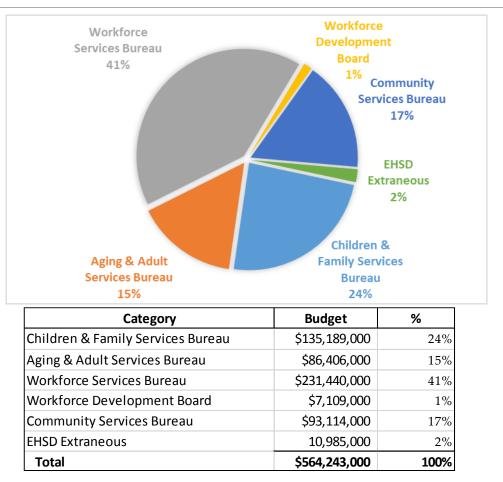


	FY 2021/22 Budget
Expenditures	\$564,243,000
Revenues	\$538,170,000
Net County Cost (NCC)	\$26,073,000

	FY 2021/22 Budget
Allocated Positions (FTEs)	1,900

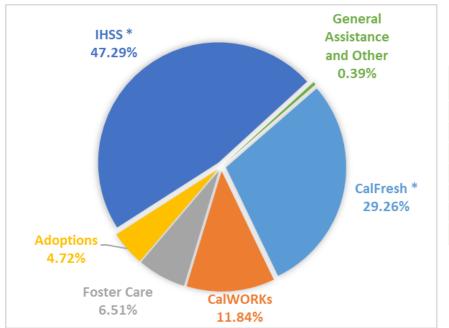


Proposed Budget by Bureau





Benefits to Contra Costa County Residents: Cash-Based Programs

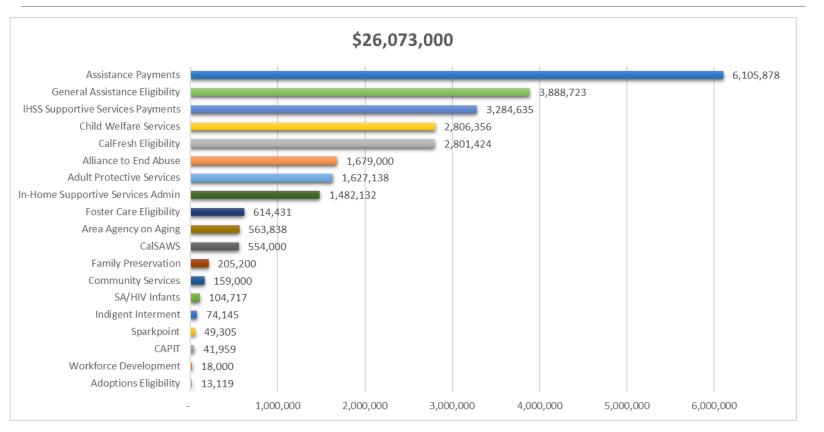


Program	Annual Assistance
	(Nov 19 to Oct 20)
CalFresh*	\$135,067,398
CalWORKs	\$54,681,121
Foster Care	\$30,032,794
Adoptions	\$21,781,778
IHSS*	\$218,301,495
General Assistance and Other	\$1,786,263
Total Local Economic Impact	\$461,650,849

*CalFresh benefits issued and the Federal and State portion of IHSS caregiver payments go directly to the customer and are not included as revenues or expenses in the EHSD budget.



Net County General Fund Costs





Key Budget Changes

- ✓ Increased Vacancy Factor by \$2.2 million out of \$24.5 million in vacancies
- ✓ Reduction in contracted services
- ✓ Projected increase in Medi-Cal and CalFresh allocations
- ✓ Reduction in administrative overhead
- ✓ 1992 and 2011 realignment reductions not as severe as previously projected
- ✓ Elimination of Capital Projects budget in FY 21-22



Key Factors Driving Fiscal Year 2021-22 Budget Considerations

- •This year's budget reduces County General Funds to EHSD. The following considerations must be addressed:
 - Limited flexibility with categorical funding
 - ✓ Looming cost increases
 - Program administrative allocations are not always sufficient
 - ✓ Threats on the horizon for uneven job recovery



Key Administrative Efforts

- Managing high turnover and vacancy rates
- ✓ Improvements in contracts management
- Expanding capacity in data analytics and business intelligence
- ✓ Improvements in personnel and payroll systems
- ✓ CalSAWS development and change management



Impacts of COVID-19 Stimulus Funding



COVID-19 Stimulus Legislation Benefitting EHSD Customers

- Families First Coronavirus Relief Act
- Coronavirus Aid, Relief, and Economic Security (CARES) Act
- Consolidated Appropriations Act/COVID-19 Response & Relief Supplemental Appropriations Act (CRRSAA)
- California Relief Package
- American Rescue Plan
- Proposed American Jobs Plan



COVID-19 Stimulus Legislation: Direct Benefits and Support to Community List of Actions Approved through March 30, 2021

					20	020										20	21					
	March	April	Мау	June	July	August	September	October	November	December	January	February	March	April	May	June	July	August	September	October	November	December
		Fami	ilies First (Coronaviru	s Respons	e Act (FFC	RA)- Up to	12 weeks	5 FMLA				America	in Rescue	Plan (ARP)) - Extends	FFCRA en	nergency pa	aid leave p	rogram		
					Families Fi	irst Coron	avirus Res	ponse Act	t (FFCRA)- I	Pandemic	EBT benef	its will be i	ncreased l	oy approxi	mately 159	%			I			
F	amilie	s First Co	ronavirus	Response	Act (FFCRA	() - CalFres	h allotmen basis		o maximun	n allowabl	e amount	(extended	on a mont	thly								
Ch Լ	mulus ecks - Jp to 1,200										Stimulus	Californi a Relief Package \$600	Stimulus									
Pa	\$600	supplem	ent to indi	ompensati viduals rec (regular or	eiving						Uner	Suppleme nploymen s - \$300 / v	t /	American I	Rescue Pla	ın (ARP) - I	Extends \$3	300 / week				
	Pande	emic Une	mploymer	nt Assistan		Unemploy rkers	ment Ben	efits for Se	elf-Employ	ed/Gig	CRRSA -	PUA Exter	ision	America	an Rescue	Plan (ARP) - PUA Ex	tension				
P	andem	nic Emerg			it Compens ed state's t				fits for peo	ople who	CRRSA - I	PEUC Exte	nsion	America	in Rescue	Plan (ARP)	- PEUC Ex	tension				
P	aychec	k Protect	-	a m (PPP) - : ogram	Small busir	ness Ioan					Appl	ication dea rved small	k Protectio adline exte businesse staurant ir	nded; Gra and direc	nts to							
		Stud	ent Loan F	Payment Pa	ause - CAR	ES Act				Student	Loan Payn	nent Pause	e - Extensio	on through	President	ial Executi	ve Orders					

CARES Act



COVID-19 Stimulus Legislation: Direct Benefits and Support to Community (continued) List of Actions Approved through March 30, 2021

				20)20								-		202	21					
March	April	May	June	July	August	September	October	November	December	January	February	March	April	May	June	July	August	September	October	November	December
Executiv	e Action t	to Establish Gov	n a Statew ernor Nev		orium on I	Evictions-															
				Cont	ra Costa C	ounty Res	idential Ev	riction Mo	ratoria - C	ounty Boa	rd of Supe	rvisors									
				Lost Wag	es Assista Program	nce (LWA)															
						Califor	nia AB 308					SB91 - AB				ded to 6/3	0/2021;				
							ters for Dis ction Prot			CRRSA - Extende d	Disease (CDC) I	nters for Control Eviction ons Order									
									in small b	mercial Ev usiness/co d of Super	ommercial										
										CRRSA C		NAP) Benei um month			ncrease in						
													CRRSA	Rental Ass	istance						
															ARP -	Homeow	ner Assist	ance Fund			

Definitions

CRRSA - Coronavirus Response and Relief Supplemental Appropriations Act CARES Act - Coronavirus Aid, Relief, and Economic Security Act FFCRA - Families First Coronavirus Response Act ARP - American Rescue Plan Last Updated: March 30, 2021



Opportunities Ahead



Opportunities Ahead

Measure X

- Invest in services for hardest-hit by pandemic, especially low-wage and low-skilled workers
- Increase the number of Navigators in our EHSD "4 Our Families" program
- Access all appropriate funding sources to create initiative to reduce child poverty



Opportunities Ahead

Opportunities for Future Changes

- Customer credit card debt solutions
- Capitalize on changes from pandemic executive orders, especially flexibilities in CalFresh
- Promote workforce opportunities by improving child, senior, and dependent adult care
- Continued focus on efforts to provide rental assistance and eviction protection



Equity and Inclusion



Highlights of 2021 Equity and Inclusion Efforts

- 1. Educate & inform all staff in racial equity and social justice initiatives and best practices.
- Improve tracking of data and reporting on EHSD customer demographics for race/ethnicity.
- 3. *Gateways 4 Growth* Welcoming Plan for Immigrant Inclusion and Language Access Plan



EHSD Workforce by Race and Ethnicity, 12/31/2020

Race/Ethnicity	% EHSD Workforce	% Contra Costa Workforce
White	32.7%	53.1%
Black	20.4%	8.3%
Hispanic	27.1%	18.2%
Asian	10.8%	18.0%
Native Haw aiian/Pacific Islander	1.2%	0.4%
American Indian/Alaska Native	0.6%	0.2%
Twoor more Races	7.2%	1.8%



Race and Ethnicity of Families Enrolled in CalFresh, Medi-Cal, and CalWORKs

White	Contro Costo County Doculation					_				47.8%
White	Contra Costa County Population			4.5.40						47.8%
	CalFresh			15.4%						
	Medi-Cal				22.09	%				
	CalWORKs			15.6%						
Hispanic or Latino	Contra Costa County Population				2	24.3%				
	CalFresh			14.8%						
	Medi-Cal						8.4%			
	CalWORKs					27.0	9%			
Asian, Pacific Islander, and	Contra Costa County Population			14.6%						
lawaiian	CalFresh	5.	.0%							
	Medi-Cal			12.1%						
	CalWORKs	4.09	%							
Black	Contra Costa County Population		8.8%							
	CalFresh				19.0%					
	Medi-Cal			14.6%						
	CalWORKs							38	.2%	
Alaskan Native or American	Contra Costa County Population	0.0%								
ndian	CalFresh	0.4%								
	Medi-Cal	0.3%								
	CalWORKs	0.4%								
Two or More Races	Contra Costa County Population	3.79	6							
	CalFresh	0.8%								
	Medi-Cal	0.7%								
	CalWORKs	1.4%								
Some Other Race or	Contra Costa County Population	0.0%								
Jnknown (Note: Customers	CalFresh									44.7%
not required to provide)	Medi-Cal				22.09	16				
ist required to provide)	CalWORKs			13.5%						

Data is based on 41,737 active CalFresh households, 132,956 active Medi-Cal households, and 6,072 active CalWORKs households in Contra Costa County as of August 20, 2020; data source is CalWIN. Data source for Contra Costa County population data is the 2017 American Community Survey, Census Bureau. NOTE: "Hispanic or Latino" is counted as a race category in this data set.



Thank You

